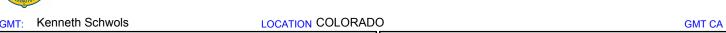
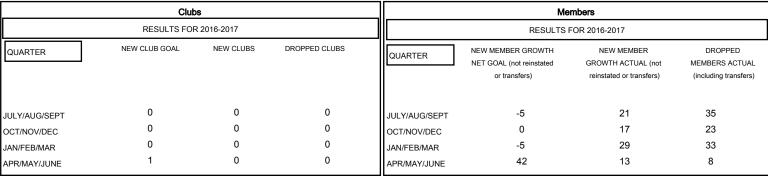


## MONTHLY MEMBERSHIP PROGRESS REPORT

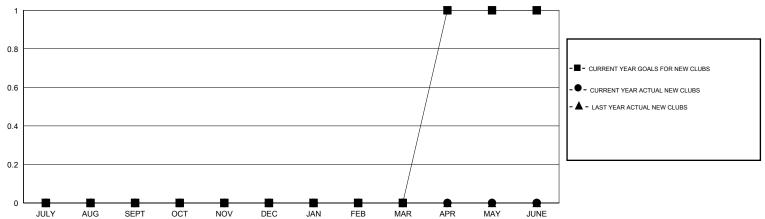
District 6 W

Results as of: 4/30/2017

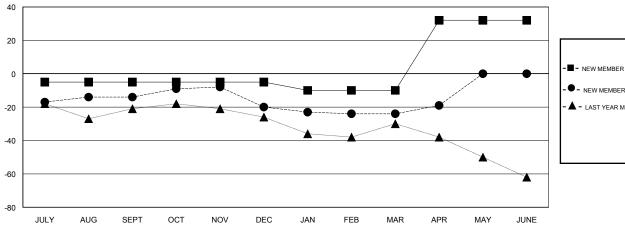




## GOALS AND ACTUAL NEW CLUBS CUMULATIVE



## GOALS AND ACTUAL MEMBERS CUMULATIVE



-■- NEW MEMBER GROWTH NET GOAL
- ● - NEW MEMBER GROWTH ACTUAL
- ▲ - LAST YEAR MEMBERSHIP ACTUAL

(65.22%) (34.78%)

DROPPED CLUBS: 0	
DROPPED MEMBERS	
DECEASED	8
CLUB CANCELLED	0
OTHER	91
TOTAL	99

	TOTAL FAMILY LINIT MEMBERS	
	FEMALE	304
NEW MEMBERS	MALE	570
20 CLUBS OF 30 ADDED 1 OR MORE	GENDER DISTRIBUTION	

CLICK HERE FOR CUMULATIVE
MEMBERSHIP DATA

TOTAL FAMILY UNIT MEMBERS	167
FAMILY MEMBERS PAYING HALF	84
DUES	